# PPM-350D PON power meter

TEST ANY PON TECHNOLOGY WITH ONE INTELLIGENT INSTRUMENT

This intelligent PON power meter automatically detects and adapts test parameters to the PON technology in use at the customer premises, thanks to its groundbreaking, patented PON-aware™ capability.





PON-aware<sup>™</sup>



Available for iOS<sup>®</sup> and Android™





#### **KEY FEATURES**

Unique PON-aware™ capability automatically detects PON technology in use

Compatible with GPON and EPON networks

Supports 10G-capable PON networks

Pass-through mode for ONT/ONU verification

Bluetooth® and USB connectivity

Smart app to store and share test results, create test reports

Compact, rugged and designed to comply with the IP54 enclosure standard

Rechargeable battery lasts for up to 8 hours of continuous use

#### **APPLICATIONS**

Single-layer PON service activation

Multi-layer PON service activation

Insertion loss testing

Multiple PON technologies supported on a single unit:

- GPON (ITU-T G984.2)
- EPON (IEEE 802.3)
- XG(S)-PON (ITU-T G987.2)
- TWDM NG-PON2 (ITU-T G989.2)
- RF overlay
- RFoG (ANSI/SCTE 174 2010)

#### **RELATED PRODUCT**



Fiber inspection scope FIP-400B wireless



#### **NEXT-GENERATION PON COMPLIANT**

Next-generation passive optical networks (PONs) will, in most cases, leverage the existing outdoor plant infrastructure already in use for current PON customers. This adds a level of complexity to PON testing since multiple wavelengths will reach the end user at the service activation location. Having the right instrument is vital to avoid meaningless test results or false positives.

EXFO's PPM-350D can be used in legacy and next-generation PON scenarios. It is compatible with single-layer PON and RF overlays as well as mixing a next-generation layer on top of it. The PPM-350D affords the unique ability to test several next-generation PON technologies (XGS-PON, NG-PON2) with a single unit. With the same PPM-350D test unit you can tackle today's increasing field complexities and you are already equipped for tomorrow's PON challenges.

#### PON-AWARE TECHNOLOGY

Deploying a mix of legacy and next-generation equipment? No problem. By relying on pre-configured and customizable test configurations, the PPM-350D automatically detects the type of network under test and self-adjusts the pass/fail criteria for error-free testing.

#### **EQUIPEMENT AND MOBILE APP OVERVIEW**





- 1 Pass/fail LEDs for upstream and downstream. Get a clear view of pass/fail status without looking at the screen.
- 2 Touchscreen interface
- 3 View of multiple layers simultaneously
- Designed in compliance with IP54 rating. Rechargeable battery. Internal storage up to 3500 results. Bluetooth® and USB connectivity.



The PPM-350D features standard Bluetooth connectivity. Android\*\* and iOS\* mobile applications let you use your smart device to store results, create test reports, share results and more.

Example of a triple layer network with GPON, XGS-PON and an RF video overlay. PON-aware™ technology helps technicians validate the service activation for GPON and XGS-PON customers with a single test configuration. The PON-aware™ feature automatically detects the service being activated and provides a clear pass/fail status according to that service.



#### **REPORTING**

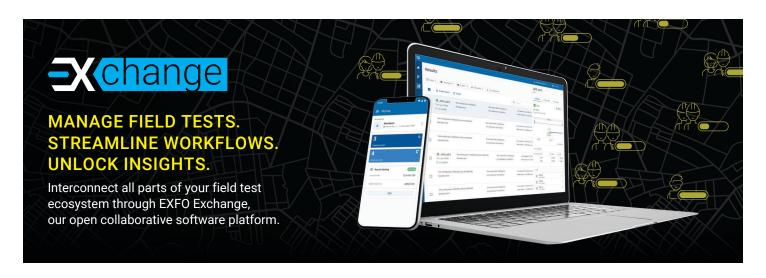
Create complete service activation reports directly from your mobile device.

#### LOSS TESTING

On top of using it for PON service activation, the PPM-350D can be used to measure insertion loss (IL) of fiber networks using a portable light source or the PON system transmit cards of the optical line terminal (OLT) at the central office. The PPM-350D and the mobile application feature a loss testing mode to take a reference for accurate IL measurement of the fiber under test.







#### **KEY BENEFITS**



operations with real-time visibility



Increase collaboration and build trust with business partners



Boost efficiency with automated processes



Reduce maintenance costs



Unlock insights to see what matters



#### From the office

Invite your workforce and contractors to join your organization's workspace on EXFO Exchange. This will help you better organize projects and gain unprecedented visibility in real time over job progress and MoP compliance. Optimize closeout package generation to close jobs rapidly and monetize/get paid faster.



#### From the field

Request an invitation from your team manager to complete jobs faster and better, save results automatically and share them in real time.

#### **KEY FEATURES**

Centralized and organized data

Easy integration

Consolidated reporting service

Process automation

Collaboration



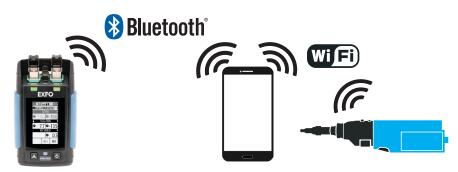


## FIBER CONNECTOR INSPECTION AND CERTIFICATION— THE ESSENTIAL FIRST STEP BEFORE ANY OPTICAL TESTING

Taking the time to properly inspect a fiber optic connector using an EXFO fiber inspection scope can prevent a lot of issues from arising further down the line, thus saving you time, money and trouble. Moreover, using a fully automated solution with autofocus capabilities will turn this critical inspection phase into a fast and hassle-free one-step process.

#### DID YOU KNOW THAT THE CONNECTOR OF YOUR TEST INSTRUMENT IS ALSO CRITICAL?

The presence of a dirty connector at a test instrument port or test jumpers can negatively impact your test results, and even cause permanent damage during mating. Therefore, it is critical to regularly inspect these connectors to ensure that they are free of any contamination. Making inspection the first step of your optical testing is a best practice that will maximize the performance of your instrument and your efficiency.



FEATURES	WIRELESS		
	Semi-automated FIP-425B	Fully automated <b>FIP-435B</b>	
Three magnification levels	•	•	
Image capture	•	•	
Five-megapixel CMOS capturing device	•	•	
Automatic fiber image-centering function	•	•	
Automatic focus adjustment		•	
On-board pass/fail analysis	•	•	
Pass/fail LED indicator	•	•	
WiFi connectivity	•	•	



#### **THREE PON OPTIONS**

Available in three options, this instrument is tailored to fit your needs. Choose between single- or dual-layer PON testing and RF overlay supporting RF video.

	UPSTREAM (nm)	DOWNSTREAM (nm)	PPM-350D-SR	PPM-350D-D	PPM-350D-DR
GPON (ITU-T G984.2)	1310	1490	•	•	•
1G EPON (IEEE 802.3)	1310	1490	•	•	•
XG/XGS-PON (ITU-T G987.2)	1270	1578		•	•
TWDM NG-PON2 (ITU-T G989.2)	1524 to 1544	1596 to 1603		•	•
10G EPON (IEEE 802.3)	1270	1577		•	•
RF video overlay		1550	•		•
RFoG (ANSI/SCTE 174 2010)	1310 or 1610	1550	•		•



#### **VISUAL FAULT LOCATER OPTION**

The PPM-350D's optional visual fault locator (VFL) enables quick and easy troubleshooting to identify breaks, bends and faulty connectors or splices, as well as other causes of signal loss. This valuable option helps you shorten time-to-restoration cycles and increase the productivity of your field crews.

FTTx SPECIFICATIONS					
		Spectral passband (nm)	Power measurement range (dBm)	Calibrated wavelength (nm)	Maximum total safe power (dBm)
ONT/ONU	Upstream 1270 nm, burst mode	1260 to 1280	-10 a to 13	1270	
	Upstream 1310 nm, burst mode	1290 to 1330	-30 a to 13	1310	
	Upstream 1524-1544 nm, burst mode	1330 to 1630 <sup>b</sup>	-10 a to 13	1534	16
	Upstream 1550 nm, burst mode	1330 to 1630	-10 a to 13	1550	
	Upstream 1610 nm, burst mode	1330 to 1630 <sup>b</sup>	-10 a to 13	1610	
	Downstream 1490 nm	1480 to 1500	-50 to 13	1490	17
	Downstream 1550 nm	1540 to 1560	−35 to 26	1550	27
OLT	Downstream 1577-1578 nm	1573 to 1630	−50 to 17	1578	
	Downstream 1596-1603 nm	1573 to 1630	−50 to 17	1600	20
	Downstream 1610 nm	1573 to 1630	−50 to 17	1610	
ORL (dB)	60 <sup>a, c</sup>				
Pass-through insertion loss (dB)	1.5°				
Power uncertainty (dB)	0.5 <sup>a, d</sup>				

### VISUAL FAULT LOCATOR (VFL) (OPTIONAL)

Laser, 650 nm ± 10 nm

CW/Modulate 1 Hz

Typical  $P_{out}$  in 62.5/125  $\mu$ m: > -1.5 dBm (0.7 mW)

Laser safety: Class 2

- a. Typical, at 23 °C ± 3 °C and with SC/APC connectors.
- b. For model PPM-350D-DR, 1555 nm  $\pm$  5 nm is excluded from the spectral passband.
- c. At calibrated wavelength.
- d. At input level 2 dBm, CW.






GENERAL SPECIFICATIONS	
Storage capacity	Up to 3500 results
Battery autonomy	8 hours of continuous use
Battery charge time (hours)	< 2
Display resolution (dBm)	0.01
Measurement units	dB, dBm
Dimensions (H x W x D)	154 mm x 88 mm x 41 mm (6 <sup>1</sup> / <sub>16</sub> in x 3 <sup>1</sup> / <sub>2</sub> in x 1 <sup>5</sup> / <sub>8</sub> in)
Display size	69 mm (2.7 in)
Weight	420 g (0.93 lb) <sup>a</sup>
Display type	Reflective
Display pixel count	400 x 240
Temperature Operating Storage	0 °C to 50 °C (32 °F to 122 °F) -40 °C to 70 °C (-40 °F to 158 °F)
Connector	USB type C
Connectivity	Bluetooth low energy
Smart device OS compatibility	Android 6 and above, iOS 11 and above

STANDARD ACCESSORIES INCLUDED	
Instruction manual (soft copy)	
Certificate of calibration (hard copy)	
GP-2269	USB-A to USB-C cable
GP-2227	USB AC adapter
GP-2275	Wrist strap
GP-2274	Protective cover for optical ports
GP-2277	Rechargeable battery
GP-10-071	Soft carrying case

a. PPM-350D-SR model



**EXFO** headquarters **T** +1 418 683-0211 **Toll-free** +1 800 663-3936 (USA and Canada)

EXFO serves over 2000 customers in more than 100 countries. To find your local office contact details, please go to www.EXFO.com/contact.

For the most recent patent marking information, please visit <a href="www.EXFO.com/patent">www.EXFO.com/patent</a>. EXFO is certified ISO 9001 and attests to the quality of these products. EXFO has made every effort to ensure that the information contained in this specification sheet is accurate. However, we accept no responsibility for any errors or omissions, and we reserve the right to modify design, characteristics and products at any time without obligation. Units of measurement in this document conform to SI standards and practices. In addition, all of EXFO's manufactured products are compliant with the European Union's WEEE directive. For more information, please visit <a href="www.EXFO.com/recycle">www.EXFO.com/recycle</a>. Contact EXFO for prices and availability or to obtain the phone number of your local EXFO distributor.

For the most recent version of this spec sheet, please go to www.EXFO.com/specs.

In case of discrepancy, the web version takes precedence over any printed literature.

